## Multilayer Ceramic Chip Capacitors

#### C3216X7R1E475M160AE



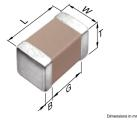






## **TDK item description** C3216X7R1E475MT\*\*\*S

Applications	Commercial Grade  Please refer to Part No. CGA5L3X7R1E475M160AE for Automotive use.	
Feature	Soft Termination	
Series	C3216 [EIA 1206]	
Status	Production	



Size		
Length(L)	3.20mm +0.40,-0.20mm	
Width(W)	1.60mm +0.30,-0.20mm	
Thickness(T)	1.60mm +0.30,-0.20mm	
Terminal Width(B)	0.20mm Min.	
Terminal Spacing(G)	1.00mm Min.	
Recommended Land Pattern (PA)	2.10mm to 2.50mm(Flow Soldering)	
necommended Land Fattern (FA)	2.00mm to 2.40mm(Reflow Soldering)	
Recommended Land Pattern (PB)	1.10mm to 1.30mm(Flow Soldering)	
Necommended Land Fattern (FB)	1.00mm to 1.20mm(Reflow Soldering)	
Recommended Land Pattern (PC)	1.00mm to 1.30mm(Flow Soldering)	
neconfinenced Land Fattern (PC)	1.10mm to 1.60mm(Reflow Soldering)	

Electrical Characteristics		
Capacitance	4.7μF ±20%	
Rated Voltage	25VDC	
Temperature Characteristic	X7R(±15%)	
Dissipation Factor (Max.)	5%	
Insulation Resistance (Min.)	106ΜΩ	

Other		
Saldaring Mathad	Wave (Flow)	
Soldering Method	Reflow	
AEC-Q200	No	
Packing	Blister (Plastic)Taping [180mm Reel]	
Package Quantity	2000pcs	

<sup>!</sup> Images are for reference only and show exemplary products. ! This PDF document was created based on the data listed on the TDK Corporation website.

<sup>!</sup> All specifications are subject to change without notice.

#### C3216X7R1E475M160AE

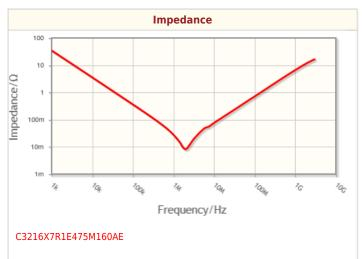


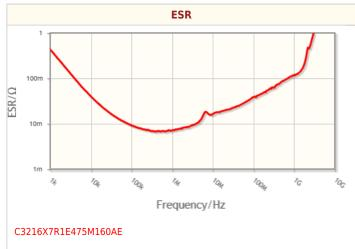


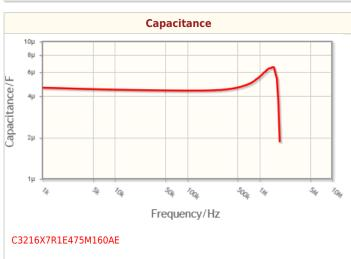


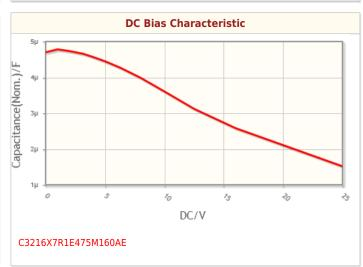


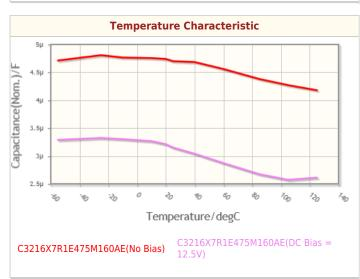
## Characteristic Graphs(This is reference data, and does not guarantee the products characteristics.)

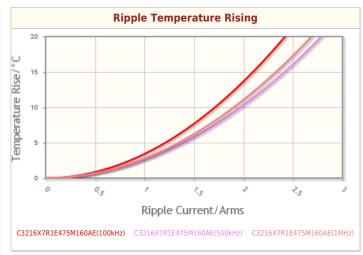












<sup>!</sup> Images are for reference only and show exemplary products.

<sup>!</sup> This PDF document was created based on the data listed on the TDK Corporation website.

<sup>!</sup> All specifications are subject to change without notice.



#### C3216X7R1E475M160AE

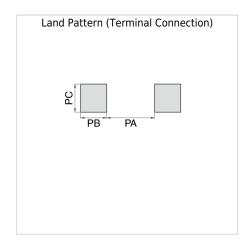








# **Associated Images**



<sup>!</sup> Images are for reference only and show exemplary products. ! This PDF document was created based on the data listed on the TDK Corporation website.

<sup>!</sup> All specifications are subject to change without notice.